

# PALATINE AMERIQUE (I) EUR

French law mutual investment fund

FACTSHEET • 31 déc. 2024



### **MANAGEMENT POLICY**

In 2024, US economic performance decoupled from that of other major regions. Despite the concerns of the summer, American economic exceptionalism has remained largely intact. GDP growth averaged an annualised quarterly rate of 2.6% in the first three quarters of 2024, and the Atlanta Federal Reserve Bank"s immediate GDP forecast forecast for an equally strong end to the year. The S & P 500 was the best performing stock market with returns of 25.0%, and while Al Magnificent Seven (Al) shares have always delivered outsized returns, economic momentum has resulted in increased earnings expectations which are expected to continue in 2025.

Trump"s election with the fiscal, fiscal, and trade related measures that it would bring new life to the US market, which is likely to be the main beneficiary. However, the market fell in December after a sharp rise in November.

The strategy posted a negative performance during the month of profit taking after an exceptional year. At a sectoral level, the technology and consumer discretionary sectors were the main positive contributors thanks in particular to Broadcom (specialist in the design, development and manufacture of semiconductor products and infrastructure software), which posted a performance of 46.31% over the month following the publication of better than expected figures with sales up 51% driven by demand for Al and big data. The energy, financials and industrials sectors are slowing as the year ends.

## **RISK AND REWARD PROFILE**

KISK I	AND K	EWAR	PRU	FILE		
Lower Ris	sk				Hig	her Risk
Typically	Lower Rev	vards		Typical	ly Higher	Rewards
1	2	3	4	5	6	7

This indicator represents the historic annual volatility of the UCITS over a period of 5 years. The UCITS risk indicator reflects the exposure of its asset to shares components of its investment universe. Historical data such as those used to calculate the synthetic indicator may not constitute a reliable indication of the future risk profile of the UCITS. The risk category associated with this UCITS is not guaranteed and may change over time. The lowest category does mean « risk ».

### **FUND OBJECTIVE**

The UCITS seeks to closely or outperform the Standard and Poor's 500 ESG TR index over a 5 year period. The fund is exposed at all times from 60% to 100% to equity risk, without being constrained by sector. At least 75% of the fund is invested in US company shares. The Standard and Poor's 500 ESG (USD) TR net dividends reinvested is the UCITS 'ex post reference index. The fund invests primarily in highly liquid large cap companies that make up the S P 500 ESG, using a quantitative investment solution to build an optimal long portfolio.



Kamal CHANCARI
Manager



Juliette JOURNO
Comanager

#### **KEY FACTS**

Legal form French UCITS

Management company Palatine Asset Management

ISIN Code FR0014005LN3

AMF Classification Actions Internationales

SFDR classification Article 8

Custodian Caceis Bank

Commercialisation Banque Palatine

Benchmark S&P 500 ESG TR

Recommended investment Supérieure à 5 ans

period

Accounting currency Euro
Valorisation Daily

Subscriptions / redemptions Centralisation before 11.30 a.m. daily. Execution

on the basis of the next NAV.

Subscription fee 4,00 % (maximum)

Redemption fee None

End of financial year Dernier jour de bourse de décembre

Ongoing charges 1,194% TTC

## **DATA AS OF 31.12.2024**

 NAV
 148 896,30 €

 Number of units
 315,220

 Total net assets
 58,96 M€

 Total net assets
 46,94 M€

PALATINE AMERIQUE | 31.12.2024 1 | 3



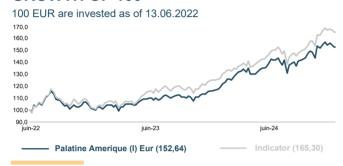
# PALATINE AMERIQUE (I) EUR

French law mutual investment fund

FACTSHEET • 31 déc. 2024



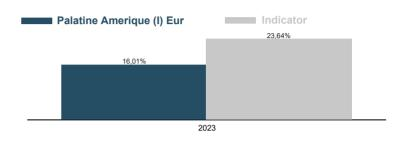
### **GROWTH OF 100**




CUMULATIVE RETURNS	1 month YTD	12 ms
Palatine Amerique (I) Eur	-1,78% 31,15%	31,15%
Indicator	-1,00% 32,28%	32,28%
Relative difference	-0,78% -1,13%	-1,13%
ANNUALISED RETURNS	12 ms	
Palatine Amerique (I) Eur	30,89%	
Indicator	32,01%	
Relative difference	-1,12%	

#### Past performances do not prejudge future performances.

## **CALENDAR YEAR PERFORMANCES**



## **COUNTRY ALLOCATION (%)**



## **RISK MEASURES** (weekly calculation)

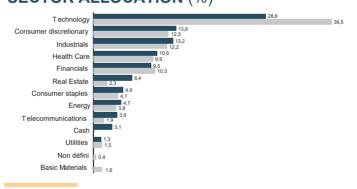
ANNUALISED	YTD	12 ms
Fund volatility	16,2%	16,2%
Benchmark volatility	13,3%	13,3%
Tracking error	5,1%	5,1%
Information ratio	-0,2	-0,2
UCITS sharpe ratio	1,5	1,5
Sharpe ratio indicator	1,9	1,9

## TOP 5 POSITIONS SHARES

AS OF 31.12.2024

COMPANIES	% NAV	Sector	Ctry
NVIDIA	9,0%	Technology	USA
MICROSOFT	8,3%	Technology	USA
AMAZON.COM INC	4,4%	Consumer discretionary	USA
ARISTA NETWORKS	2,8%	Telecommunications	USA
BROADCOM RG	2,8%	Technology	USA

## **SECTOR ALLOCATION (%)**



### **TOP CONTRIBUTIONS**

BEST CONTRIBUTORS FROM 29.11.2024 TO 31.12.2024

COMPANIES	Contribution	Avg weight
BROADCOM RG	0,83%	2,38%
AMAZON.COM INC	0,29%	4,37%
ARISTA NETWORKS	0,17%	2,75%
MICROSOFT	0,10%	8,36%
TRANSDIGM	0,05%	1,78%

PALATINE AMERIQUE | 31.12.2024 2 | 3



## PALATINE AMERIQUE (I) EUR

French law mutual investment fund

advice of financial and tax advisers.

FACTSHEET • 31 déc. 2024



## IMPORTANT INFORMATION

This document is a promotional document (the "Document"). The Document is published by Palatine Asset Management, a portfolio management company authorised by the AMF (Autorité des Marchés Financiers) n ° GP 05000014. Headquarters: 86, rue de Courcelles 75008 PARIS | 950 340 885 RCS PARIS (the "Management Company").

The funds are a Common Fund for Investments ("FCP"), authorised in France and supervised by the AMF. The FCP is an instrument of collective investment in transferable securities which is governed by Directive 2009/65/EC.

The Document does not constitute neither an offer , nor a solicitation of subscription. I ndications of past performances are not a reliable indication of future performances . Exchange rate fluctuations may affect the value of an investment , up or down.

The list of countries in which the Fund is authorised to market is available on the website www.palatine-am.com . <a href="http://www.palatine-am.com">http://www.palatine-am.com</a>. <a href="http://www.palatine-am.com">http://www.palatine-am.com</a>. The Management Company may at any time decide to terminate the marketing of the Fund in one or more jurisdictions.

The prospectus of the Fund (the " Prospectus ") and the key investor information document (the " KIID ") must be read before any investment decision is made in the Fund. these documents, along with the latest semi annual and annual reports are available free of charge upon simple request to the Management Company, on the website www.palatine-am.com or through the local facilities <a href="https://www.palatine-am.com">https://www.palatine-am.com</a> listed below.

Investors are also strongly advised to read carefully the risk warnings and the regulations contained in the prospectus; it is recommended to seek the

In accordance with Article 93 bis of the Directive 2009/65/EC , the Management Company has the possibility to cease the marketing of all or part of the units of the Fund by means of ad hoc communication as provided for by the law.

The information contained in this Document has been obtained from sources deemed to be reliable; the Management Company may however not guarantee their accuracy or completeness. the information contained in this Document has been calculated on the date of the report indicated on the front page. This Document may be modified at any time without prior opinion.

Any complaint may be sent free of charge to the Management Company, with the Service Treatment of Claims, 68 rue du faubourg saint honored 75008 PARIS, or with your distributor.

A summary of investors ' rights is available on the website www.palatine-am.com <a href="http://www.palatine-am.com/menu-des-liens-utiles/reglementation">https://www.palatine-am.com/menu-des-liens-utiles/reglementation</a>, as well as the complaint procedure.

No part of the Document may be reproduced, copied, or redistributed without the prior written agreement of the Management Company .

# Facilities for investors resident in a Member State of the European Union (EU) or the European Economic Area (EEA) in which THE FUND is marketed

Orders for subscription, redemption and/or switch may be made with (I) your bank, financial intermediary or distributor, (II) the custodian bank CACEIS Bank, 89-91 rue Gabriel Peri 92120 Montrouge, France, or (III) of the Management Company.

All information relating to the procedure of subscription, redemption, switch, or the procedure relating to the payment of dividends is available on the website www.palatine-am.com <a href="http://www.palatine-am.com">http://www.palatine-am.com</a>

#### A the attention of investors residing in France :

The centralising correspondent in France is CACEIS Bank, 89-91 rue Gabriel Péri, 92120 Montrouge, France

The synthetic risk and return indicator represents the historic annual volatility (the no calculation is weekly) over a period covering the last 5 years of the life of the UCI or since its creation in case of a lower life. The I classified on a scale of 1 to 7, according to its increasing level of volatility. This document, which is not contractual, does not present a advertising or promotional character. The information contained in this document for a purely indicative purpose. For any supplement, you must refer to the KIID and the prospectus. Past performance is based on figures relating to previous years and will not anticipate future performance. They are over the time. Sources: Palatine AM, CACEIS Fund Adm., ITM Concepts, Bloomberg.

PALATINE Asset Management - Company Anonyme with capital of 1 917 540 €. Portfolio management company authorised by the AMF No . GP 05000014 . Registered Office : 86 , rue de Courcelles 75008 PARIS | RCS PARIS . A company in the BPCE group . address Reporting Client : Horizons 17, 140 Boulevard Malesherbes 75017 PARIS | E mail : amr-reporting@palatine.fr | Tel : 01.55.27.96.29 or 01.55.27.94.26 . address 60140 - 93736 Bobigny cedex 9 | Website : www.palatine-am.com

PALATINE AMERIQUE | 31.12.2024