





PALATINE PLANETE (R)

French law mutual investment fund

FACTSHEET • 28 févr. 2025

MANAGEMENT POLICY

February was marked by the European markets continuing to outperform their US counterparts, with increases of 3.3% for the Eurostoxx 50 and 2% over the period for the CAC 40. The banking and defence sectors were the main drivers of market performance, with visible evidence of increased spending in Europe. Nvidia"s results, while highly anticipated, were less impressive than usual, weighing a little more on technology stocks.

February was marked by the easing of US long rates from 4.54% to 4.21% at the end of the month. This comes first of all from fears over the return of the trade war imposed by the US president. The confirmation of tariffs for Mexico, Canada and China in early March worried investors about their inflationary effects. Furthermore, macroeconomic figures showed some weakening, with in particular a fall in consumer confidence, fearing a reacceleration of prices. Although US inflation was in line with expectations at the end of February, it seems to be stabilising at still high levels while US GDP growth seems to be slowing.

During February, Palatine Planète faced several challenges, underperforming its comparative index. The artificial intelligence theme, which occupies an important position in the fund as a technology promoting sustainable practices, has experienced a marked slowdown since the announcement of DeepSeek last January. This was exacerbated by speculation that Microsoft might be split from certain data centre leases, calling into question the capital expenditure amounts announced earlier in the year that initially supported the industry. Companies such as ASML, Asmi and Be Semiconductor reported declines of 9% to 15% during the month, despite a rallying market.

In addition, some of the publications have been negatively impacted, such as Soitec, which is going through a difficult time in smartphone and auto cycles and has had to lower its growth prospects. However, among positive contributors, the fund benefited from a number of encouraging publications, particularly in the utilities sector, such as Engie or E.ON, a leader in network distribution in Germany, which benefits from CDU/CSU"s proposals to speed up investment in the network

The end of February was also marked by the European Commission"s announcement of its Clean Industrial Deal, which sets out a road map for the next five years to launch a green and competitive industrial transformation. This initiative underscores the strategic importance of the energy transition for European competitiveness and supports Palatine Planète's stocks, which invests in companies offering solutions highlighted in the deal.

RISK AND REWARD PROFILE

Higher Risk Lower Risk 🍆 Typically Higher Rewards Typically Lower Rewards

This indicator represents the historic annual volatility of the UCITS over a period of 5 years. The UCITS risk indicator reflects the exposure of its asset to shares components of its investment universe. Historical data such as those used to calculate the synthetic indicator may not constitute a reliable indication of the future risk profile of the UCITS. The risk category associated with this UCITS is not guaranteed and may change over time. The lowest category does mean « risk ».

FUND OBJECTIVE

The fund seeks primarily performance oriented towards companies whose activity is linked to the environment, particularly those that contribute to the fight against global warming, pollution and scarcity of resources. PALATINE PLANETE takes sustainability risks and ESG characteristics into account in its stock selection process. It has an environmental investment objective, in accordance with Article 8 of the SFDR Regulation. After conducting a fundamental analysis of the company, an extra financial analysis of the 'Best in Universe' type is then used to select the stocks that are eligible for the portfolio. The Euro Stoxx 50 index with net dividends reinvested is the ex post reference index.



Juliette JOURNO Manager



Bruno VACOSSIN Comanager

KEY FACTS

Legal form French UCITS

Management company Palatine Asset Management

FR0010649079 ISIN Code

Label ISR Yes

AMF Classification European Union country equities

SFDR classification Article 8 Custodian Caceis Bank Commercialisation Banque Palatine Dominant tax PEA eligible Benchmark EuroStoxx 50 NR

5 years Recommended investment

period

Accounting currency Euro Valorisation Daily

Subscriptions / redemptions Centralisation before 11.30 a.m. daily. Execution

on the basis of the next NAV.

Subscription fee 2,00 % (maximum)

None Redemption fee

Income policy Capitalization

Dernier jour de bourse de décembre End of financial year

Ongoing charges 2 31% TTC

DATA AS OF 28.02.2025

43,90 € Number of units 786 301,795 Total net assets 105.78 M€ 34,52 M€ Total net assets

PALATINE PLANETE | 28.02.2025 1 | 3





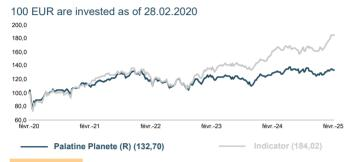


PALATINE PLANETE (R)

French law mutual investment fund

FACTSHEET • 28 févr. 2025

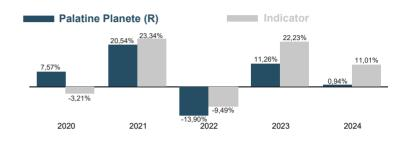
GROWTH OF 100



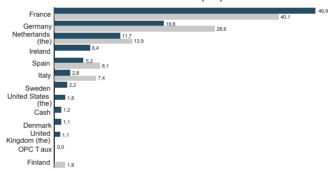
CUMULATIVE RETURNS	1 month Y	TD 12 ms	5 years 10 ys
Palatine Planete (R)	-0,32% 4,2	28% 3,10%	32,70% 64,29%
Indicator	3,45% 11,	83% 14,82%	84,02% 139,789
Relative difference	-3,77% -7,	55% - 11,72%	-51,32%-75,49%
ANNUALISED RETURNS	3 year	s 5 year	s 10 ys
Palatine Planete (R)	3,53%	6 5,82%	5,09%
Indicator	14,51	% 12,979	% 9,14%
Relative difference	-10,98	% -7,15%	6 -4,05%

Past performances do not prejudge future performances.

CALENDAR YEAR PERFORMANCES



COUNTRY ALLOCATION (%)



RISK MEASURES (weekly calculation)

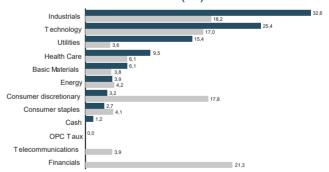
ANNUALISED	YTD	12 ms	3 years	5	10 ys
				years	
Fund volatility	11,5%	14,1%	16,5%	18,6%	16,2%
Benchmark volatility	10,5%	14,7%	17,0%	21,4%	18,6%
Tracking error	6,8%	6,3%	6,1%	7,7%	8,1%
Information ratio	-5,9	-1,7	-1,6	-0,8	-0,5
UCITS sharpe ratio	1,9	0,0	0,1	0,2	0,3
Sharpe ratio indicator	5,9	0,7	0,6	0,5	0,4

TOP 5 POSITIONS SHARES

AS OF 28.02.2025

COMPANIES	% NAV	Sector	Ctry
ASML HOLDING	7,19	6 Technology	NLD
SAP	6,5%	6 Technology	DEU
SIEMENS	4,5%	6 Industrials	DEU
VEOLIA ENVIRONNEM	E1 3,8%	6 Utilities	FRA
IBERDROLA	3,8%	6 Utilities	ESP

SECTOR ALLOCATION (%)



TOP CONTRIBUTIONS

BEST CONTRIBUTORS FROM 31.01.2025 TO 28.02.2025

COMPANIES	Contribution	Avg weight
SIEMENS	0,35%	4,38%
KINGSPAN GROUP PLC	0,29%	1,76%
INFINEON TECHNOLOGIES N	0,23%	2,20%
SAINT-GOBAIN	0,19%	2,85%
TECHNIP ENERGIES	0,18%	1,94%

PALATINE PLANETE | 28.02.2025 2 | 3







PALATINE PLANETE (R)

French law mutual investment fund

advice of financial and tax advisers.

FACTSHEET • 28 févr. 2025

IMPORTANT INFORMATION

This document is a promotional document (the " Document "). The Document is published by Palatine Asset Management, a portfolio management company authorised by the AMF (Autorité des Marchés Financiers) n ° GP 05000014. Headquarters : 86, rue de Courcelles 75008 PARIS | 950 340 885 RCS PARIS (the " Management Company ").

The funds are a Common Fund for Investments ("FCP"), authorised in France and supervised by the AMF. The FCP is an instrument of collective investment in transferable securities which is governed by Directive 2009/65/EC.

The Document does not constitute neither an offer , nor a solicitation of subscription. I ndications of past performances are not a reliable indication of future performances . Exchange rate fluctuations may affect the value of an investment , up or down.

The list of countries in which the Fund is authorised to market is available on the website www.palatine-am.com . http://www.palatine-am.com. http://www.palatine-am.com. http://www.palatine-am.com. http://www.palatine-am.com. Management Company may at any time decide to terminate the marketing of the Fund in one or more jurisdictions.

The prospectus of the Fund (the " Prospectus ") and the key investor information document (the " KIID ") must be read before any investment decision is made in the Fund . these documents , along with the latest semi annual and annual reports are available free of charge upon simple request to the Management Company, on the website www.palatine-am.com or through the local facilities http://www.palatine-am.com listed below.

Investors are also strongly advised to read carefully the risk warnings and the regulations contained in the prospectus; it is recommended to seek the

In accordance with Article 93 bis of the Directive 2009/65/EC, the Management Company has the possibility to cease the marketing of all or part of the units of the Fund by means of ad hoc communication as provided for by the law.

The information contained in this Document has been obtained from sources deemed to be reliable; the Management Company may however not guarantee their accuracy or completeness. the information contained in this Document has been calculated on the date of the report indicated on the front page. This Document may be modified at any time without prior opinion.

Any complaint may be sent free of charge to the Management Company, with the Service Treatment of Claims, 68 rue du faubourg saint honored 75008 PARIS, or with your distributor.

A summary of investors ' rights is available on the website www.palatine-am.com http://www.palatine-am.com at the address https://www.palatine-am.com/menu-des-liens-utiles/reglementation , as well as the complaint procedure.

No part of the Document may be reproduced, copied, or redistributed without the prior written agreement of the Management Company.

Facilities for investors resident in a Member State of the European Union (EU) or the European Economic Area (EEA) in which THE FUND is marketed

Orders for subscription, redemption and/or switch may be made with (I) your bank, financial intermediary or distributor, (II) the custodian bank CACEIS Bank, 89-91 rue Gabriel Peri 92120 Montrouge, France, or (III) of the Management Company. All information relating to the procedure of subscription, redemption, switch, or the procedure relating to the payment of dividends is available on the

A the attention of investors residing in France:

website www.palatine-am.com http://www.palatine-am.com

The centralising correspondent in France is CACEIS Bank, 89-91 rue Gabriel Péri, 92120 Montrouge, France

The synthetic risk and return indicator represents the historic annual volatility (the no calculation is weekly) over a period covering the last 5 years of the life of the UCI or since its creation in case of a lower life. The I classified on a scale of 1 to 7, according to its increasing level of volatility. The information contained in this document is provided for a purely indicative purpose. For any supplement, you must refer to the KIID and ti Past performance is based on figures relating to previous years and will not anticipate future performance. They are not constant over the time. Sources: Palatine AM, CACEIS Fund Adm., ITM Concepts, Bloomb∉ PALATINE Asset Management - Company Anonyme with capital of 1 917 540 €. Portfolio management company authorised by the AMF No. GP 05000014. Registered Office: 86, rue de Courcelles 75008 PARIS | RCS PARIS . A company in the BPCE group . address Reporting Client : Horizons 17, 140 Boulevard Malesherbes 75017 PARIS | E mail : amr-reporting@palatine.fr | Tel : 01.55.27.96.29 or 01.55.27.94.26 . address 60140 - 93736 Bobigny cedex 9 | Website: www.palatine-am.com